Electrification Power modules Phase 1

Content

Power modules_Phase 1

1- Introduction

2- SOL

3- Compatibility matrix

4- Pcon use

5- USPs

6- Purchasing support

7- Logistics & lead-time

The project



This project came from the analysis that our electrification offer wasn't properly organized and inconsistent across the different desking programs.



• The aim for this project has been to optimize our electrification portfolio and offer you the best negotiated prices for the main configurations required on our EMEA market.



• This SOL has been defined together with feedback from you, thanks to the answers you provided in our electrification survey end of 2019.



- 10 electrification suppliers have been involved in our RFQ for this project and 2 have been chosen as our preferred suppliers based on 4 criteria (design, price, ability to cover our needs, norm compliance.):
- Bachmann
- IB Connect

Global electrification project phases

Phase 1 Power modules

- On-surface and belowsurface implementation
- Available through a dedicated catalogue
- Compatible with all our desking programs

Phase 2 Power modules

• In-surface implementation

Cable management Horizontal & vertical

- Universal cable tray implementation for single desks and benchs
- Universal cable sleeve

Where we are Launch 02.2021

What will come Mid 2021 What will come Mid-2021

Power modules project phases



Workstation **Electrification**

The type of power module will depend on the needs of the user and the type of workspace configuration. Indeed, the needs will be different depending whether the desks are shared or assigned. It will also depend on the type of device to charge and the connections required on the desk.



In, On & Below

This is why, we organized our segmentation like the following :

- "Below surface" : Power underneath the top for the laptops, screens and lighting
- "In & On surface": Power sockets, USB, RJ45 and HDMI on the top for direct charging of devices and direct connections.



Not just workstations

 As the variety of work setting and environments increases, we ensured that this project considered every furniture application where power is required to ensure a comprehensive range of solutions



Ergonomics

• 1st area

Where the frequent used items are located. They are close to reach when the arm is bended, and shoulders relaxed.

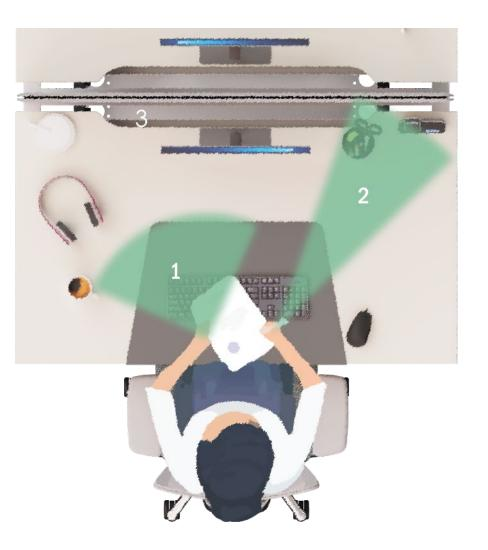
• 2nd area

Where less often-used items are placed. They should be reachable when the arm is extended.

-> This is where on and in-surface power modules are located.

• 3rd area

Should be use by IT only. This is where below surface modules are located.



Socket types

Power socket type	Compatibility	Drawing
Schuko (F)	Austria, Finland, Germany, Greece, Holland, Indonesia (110 / 220V), Italy, Luxembourg, Norway, Portugal, Russia, Spain, Sweden, Turkey.	
French (E)	Belgium, France, Morocco, Poland, Slovakia, Tunez.	
Italy 10A (L)	Chile, Italy, Uruguay.	
Switzerland 10A (J)	Swiss	0
UK (G)	Bahrain, Cyprus, Kuwait, Malta, Qatar, Saudi Arabia (127 / 220V), Singapore, United Kingdom, United Arab Emirates.	$ \diamondsuit \diamond $

USB types

As USB_C is the future of the USB connector, we prepared the transition in offering you USB modules as $1*USB_A + 1*USB_C$.

	USB 2.1_A/A
USB Charger	Charger : 15W
	USB_A 3.1 + USB_C Charger : 22W
	Connector of the future
	Small and compact Reversible
	Application : phones & tablets charging.

Statement of line – Above Desk

Segmentation	Supplier	Range	Access	Sockets	USB A	USB C	RJ45	
On surface	Bachmann	Desk 1 or 2	Direct	1	1	1		
	Bachmann	Desk 1 or 2	Direct	3				(÷
	Bachmann	Desk 1 or 2	Direct		1	1		
	Bachmann	Desk 1 or 2	Direct	2	1	1		
	Bachmann	Desk 1 or 2	Direct	2	1	1	1	
	Bachmann	Desk 1 or 2	Direct	3	1	1		
	Bachmann	Desk 1 or 2	Direct	3	1	1	1	



Basic Desk 1



Premium Desk 2, full alu

All modules are GST18 compatible



Intuity dockbox 2*sockets + 2*USB_A

Desk 1



- USB A/C connection
- GST18 20cm extension connection
- Clamp is compatible with all Haworth desking programs
- Functional design

Desk 2



- USB A/C connection
- GST18 20cm extension connection
- Clamp is compatible with all Haworth desking programs
- Sophisticated design



YourPlace 3*sockets clamped on the edge of the worktop





- GST18 20cm extension connection
- Clamp is compatible with all Haworth desking programs
- Functional design





- GST18 20cm extension connection
- Clamp is compatible with all Haworth desking programs
- Sophisticated design

Statement of line – In Surface

Segmentation	Supplier	Range	Access	Sockets	USB A	USB C	RJ45	IMDH	cable outlet	Wireless
	IB Connect	Intro	Direct	2						
	IB Connect	Intro	Direct	3						
	IB Connect	Intro	Direct	3	1	. 1				
	IB Connect	Intro	Direct	1		1 data				
	EVOline	Circle 80	Direct	1	2				1	
	IB Connect	Intro	Direct	1			1			
	IB Connect	Intro	Direct	1	1					
	Bachmann	PIX	Direct		1	. 1				
	Bachmann	PIX	Direct	1						
	EVOline	QI charger	Direct							1
	IB Connect	Intro	Direct	2			2			
	IB Connect	Intro / Box	Direct / Hidden	3	1	. 1	1			
	IB Connect	Intro / Box	Direct / Hidden	2			2			
	IB Connect	Intro / Box	Direct / Hidden	2	1	. 1				
	IB Connect	Intro / Box	Direct / Hidden	3	1	. 1	2	1	1	
	IB Connect	Intro	Direct	4						
	IB Connect	Intro	Direct	5						

All modules are GST18 compatible





Intro

Box



Circle 80

PIX

<u>In surface</u> power modules requires to update all our worktop drawings to identify the cutout for each module sizes.

That's why this segment requires more time for implementation and will be offered in 2021.

Statement of line – Below surface

Segmentation	Supplier	Range	Access	Sockets	
Below surface	Bachmann	STEP Base	Direct	2	
	Bachmann	STEP Base	Direct	3	(-œ́
	Bachmann	STEP Base	Direct	4	~
	Bachmann	STEP Base	Direct	5	-\$
	Bachmann	STEP Base	Direct	6	

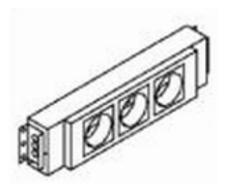


Step base

All modules are GST18 compatible



Step base





Lyft 3 sockets _ FR

Step base





YourPlace 5 sockets _ B/F

Statement of line – Supply cables

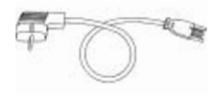
Segmentation	Supplier	Range
	Bachmann	GST18 power supply cable 1,5m
	Bachmann	GST18 power supply cable 3m
	Bachmann	GTS18 "T" connector
Accessories	Bachmann	GST18 extension cable 1m
	Bachmann	GST18 extension cable 2m
	Bachmann	GST18 extension cable 3m
	Bachmann	GST18 extension cable 4m





Extension cable

Cabling



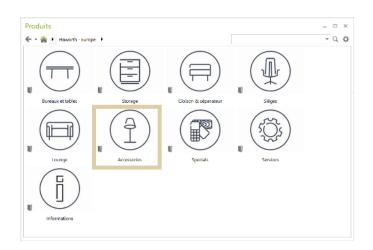


Lyft power supply 3m_ B/F/D

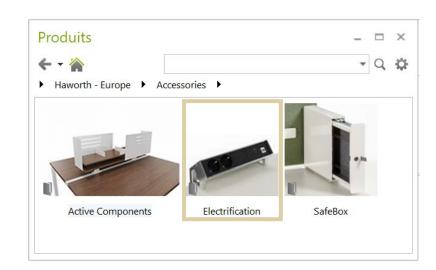
Compatibility matrix

Segmentation	Sockets	USB A	USB C	RJ45	Epure	Epure meeting	Epure management	A_Wood desks and benchs	A_Wood meeting	Immerse	Lyft	YourPlace	Intuity	T_up New	Tibas New	Tibas Original	HiYa	ParkBench	Planes	Kiron
	1 3	1	1		٠		•	•			•	•	•	•	٠	•	•			•
	3				٠		٠	•			•	•	٠	٠	٠	٠	٠			•
		1	1		٠		•	•			•	•	•	٠	٠	٠	•			•
On surface	2	1	1 1		•		•	•			•	•	•	٠	•	٠	•			•
	2	1		1	٠		٠	•			•	٠	•	٠	٠	٠	•			•
	2 3 3	1	1		٠		•	•			٠	•	•	•	•	•	•			•
	3	1	1	1	٠		•	•			٠	•	•	•	•	•	٠			•
	2				٠	•	•	•	٠		•	•	•	٠	٠	٠	•		•	•
	3				٠	٠	٠	•	٠		٠	٠	•	٠	٠	٠	•		•	•
Below surface	4				٠	٠	٠	٠	٠		٠	٠	٠	٠	٠	٠	٠		٠	•
	5				٠	•	٠	•	•		•	•	•	•	•	٠	٠		٠	•
	6				•	•	٠	•	٠		•	٠	•	•	•	٠	٠		٠	•

PCon



Select the electrification catalogue through the accessories part

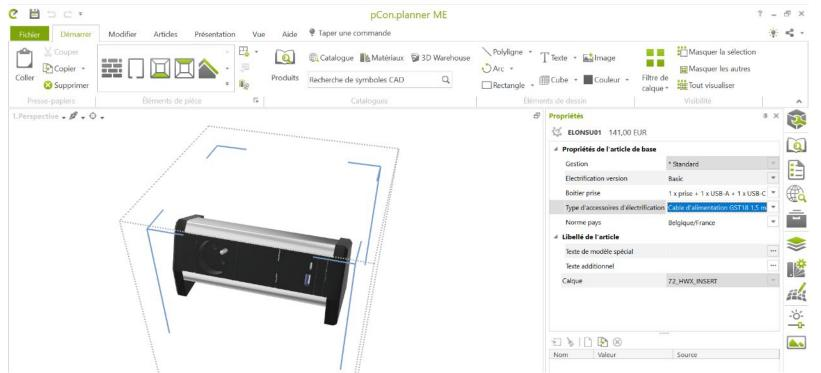


Select the electrification catalogue



Select the type of module needed

PCon



- Select
 - The design : basic or premium
 - The configuration of the module
 - The cable required
 - The country norm

Three main benefits of the new electrification program



- Main requested configurations covered by the new offer



- Easy and consistent specification defined for all Furniture programs



- Improved pricing and consistent list pricing to support easier bid submission