

Lively Sales Presentation

Dec 2022

Content

- Value Proposition
- Statement of Line and Features
- Functions
- Colours and Materials
- Applications
- Certificates and awards

Value Proposition



The vision

Science-based Ergonomics

Science-based ergonomics, personalized comfort and design, durability at a sensible price, seat-depth adjustment, seat height adjustment, tilt-tension adjustment, available in a wide range of colours.

Fit In / Stand Out

Lively is more than just a comfortable, well-built chair. It's also a diamond in the rough. A thin profile, a lot of adjustment options, and wide fabric range mean you can pick a design that is all your won. Fit in and stand out – Lively task and visitor will match your style.

Statement of Line and Features

Lively Statement of Line



Lively Upholstered Back

Lively Mesh Back

Lively Visitor Sled base

Lively Visitor 4 leg base

Statement of Line

Back: Mesh Upholstered

> Arms: Armless 3D (+)

Seat foam: Standard Fire retardant Ergonomic certified

Casters:

Hard/soft caster Hard/soft caster D60 (+) Felt glides (+) Glides (+)



Lumbar adjustment:

No

Yes (+)

Forward tilt:

No

Yes (+)

Base:

Plastic

Aluminum (+)

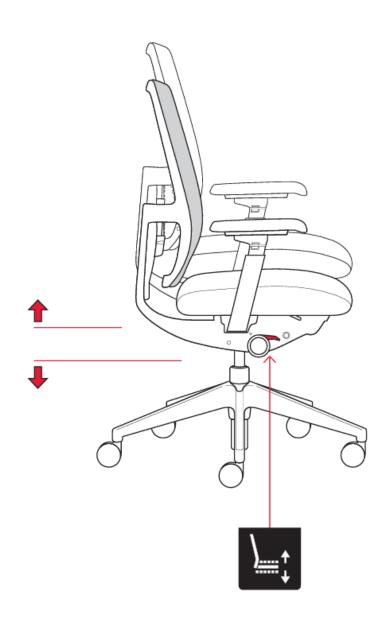
HAWORTH

Functions

*NOTE: some features are optional and have an extra charge

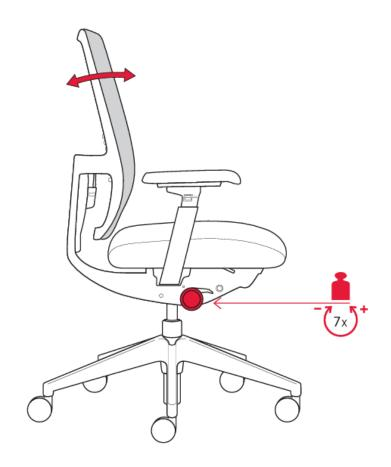
Seat height adjustment

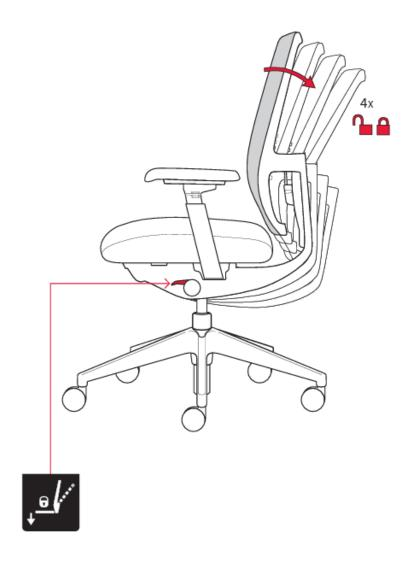
Adjust your seat height so that you are able to place your feet flat on the floor and that you do not feel any pressure on the underside of the thighs caused by the front seat edge.



Tension control and back stop

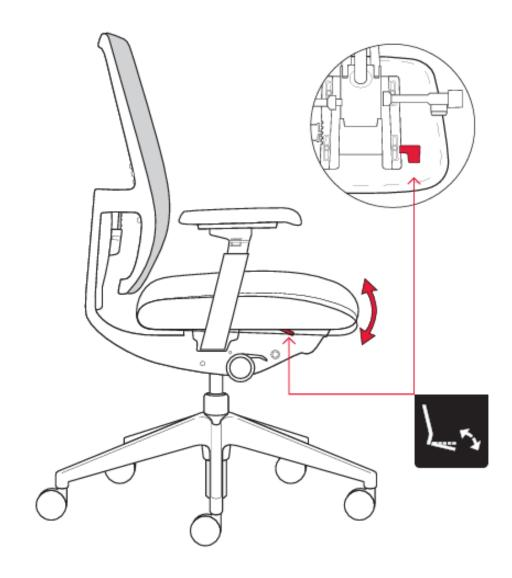
Adjust the pressure of your backrest onto your personal body weight by turning the crank. By locking the lever, you may optionally limit the opening angle of the backrest.





Forward tilt

By inclining the seat surface, you optimise the position of your pelvis and reduce the static burden onto your spinal column. The so-called open seat angle supports the blood circulation and facilitates breathing. To adjust the forward tilt, please press the button (arrow).



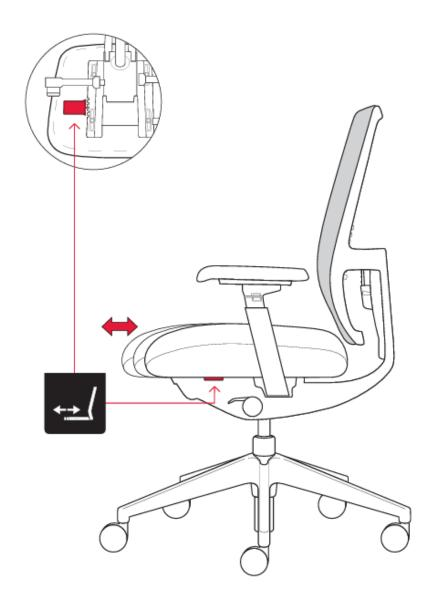
3D armrests

Adjust the height of the 3D armrests so that you achieve a comfortable elbow rest height and your arms are bent at a 90° angle. You may adjust the arms in depth and width to achieve the optimum position for each of your activities.




Seat depth adjustment

A seat depth adjustment (sliding of the seat surface to the front or back) provides a better support of different sized upper thighs. To release the button (arrow), please press it upwards and push the seat into the requested position.




Colors and Materials

Colors & Materials Finishes



Aluminum Base



Colors & Materials Mesh



Steelcut Trio

(Coll. 58)

Melange 3

Colours & Materials – Finishes & upholstery



(Coll. 66)

(Coll. 82)

Skai Evida

(Coll. 51)

(Coll. 97)

Applications

Assigned applications



Collaborative spaces



Conference spaces



Certificates and awards

Certificates and awards

- Certificate GS Safety
- Certificate Fire Retardancy: Class 1IM
- Certificate FEMB: Level 3
- Certificate GreenGuard
- Certificate GreenGuard Gold
- Award Red Dot Award

Thank you!